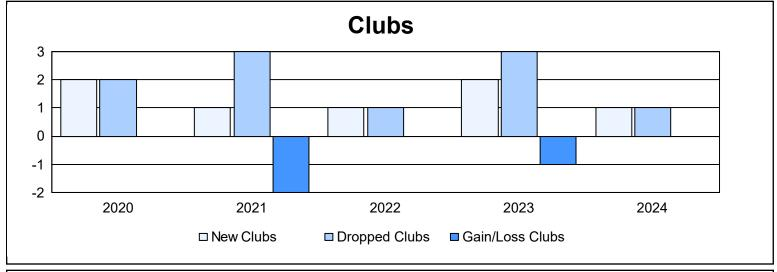
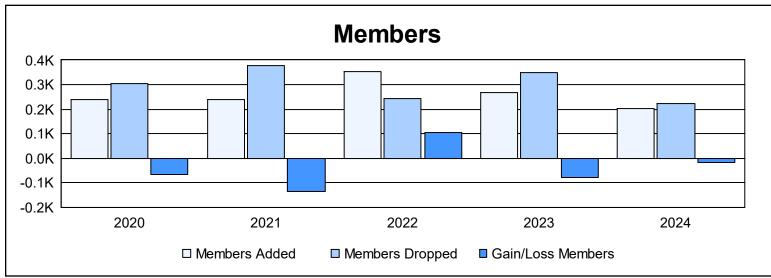
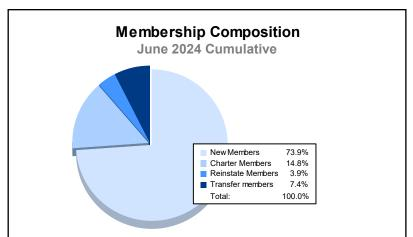
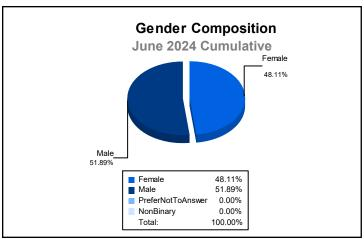
District 2 S2 As of June 2024 Cumulative

Year	New Clubs	Dropped Clubs	Gain/ Loss Clubs	New Members	Charter Members	Reinstate Members	Transfer Members	Total Member Added	Total Members Dropped	Gain/ Loss Members
2019-2020	2	2	0	181	43	9	4	237	304	-67
2020-2021	1	3	-2	197	22	21	1	241	376	-135
2021-2022	1	1	0	294	30	9	18	351	245	106
2022-2023	2	3	-1	174	64	14	15	267	347	-80
2023-2024	1	1	0	150	30	8	15	203	221	-18
Average	1	2	-1	199	38	12	11	260	299	-39









MBR0065 Page 2 of 2 8/14/2024 5:23:09PM